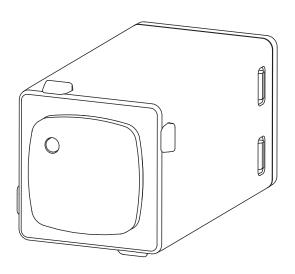
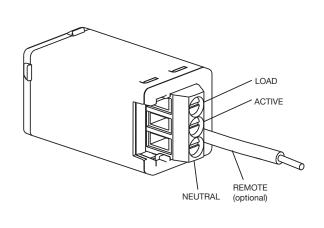


Electronic Push Button Switch

Cat 883M

Instruction Sheet





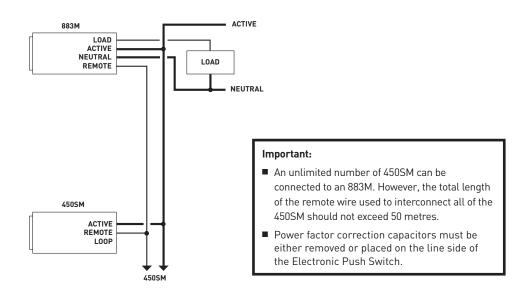
1 Technical characteristics

+ 50°C		Incandescent	Halogen	Fluorescent tube	Wirewound transformer	Electronic transformer	Compact Fluorescent	LED	Fan motor
+ 0°C 230 - 240V a.c. 50Hz	1 x 2.5 mm ² 2 x 1.5 mm ²								
Max load		1200W	1200W	500VA	500VA	500VA	500VA	500VA	500VA

 $Minimum\ load = 10VA\ for\ all\ load\ types$

2 Wiring

Connect optional Secondary Control Buttons (450SM) to enable switching from multiple locations.



3 Operation

- Press the button to turn the electronic switch on.
 The LED indicator will shine bright when the switch is on.
- Press the button again to turn the electronic switch off.

4 LED Indicator

The colour of the LED indicator can be either red or blue. In addition, when the switch is off the LED indicator can either glow faintly or be off completely. The four possible modes are as follows:

Mode	Status of LED indicator					
	Switch on	Switch off				
1	Bright red	Faint red				
2	Bright blue	Faint blue				
3	Bright red	Off				
4	Bright blue	Off				

To change between modes, press and hold the push button for at least 10 seconds. This will select the next mode in the sequence above.

5 Important

- The remote wire only needs to be connected if the multi-way switching feature is used. Remove the protective cover from the wire, strip it to an appropriate length and join it to mains rated building wire using a Cat 401 or other suitable screw connector. Do not remove the protective cover from the wire if the multi-way switching feature will not be used.
- Switches, powerpoints and other fixed wired products must be installed by an electrical contractor or similarly qualified person.
- Do not megger this product.

Warranty

HPM Legrand will honour all statutory guarantees that you as a consumer are entitled to rely upon under the Australian and New Zealand Consumer Law against a manufacturer including a guarantee that any products HPM Legrand has manufactured or imported are of acceptable quality.

To make a claim under any statutory guarantee (or other warranty) you should first contact the supplier, contractor or retailer from whom you purchased the products.

Customer Service

For all Customer Service and Technical Support please call Monday to Friday during business hours.

HPM Legrand Australia 1300 369 777 www.hpm.com.au

HPM Legrand New Zealand 0800 476 009 www.hpm.co.nz

ABN: 31 000 102 661

A Group brand