**G9 TWIN SENSOR FLOODLIGHT-OUTDOOR/INDOOR** 

- Detection method is passive infrared,
- Detection coverage 180°.
- Adjustable Lux dusk to daylight and Time sensitivity.
- 2 x100W G9 Halogen Lamps are included.
- Manual over-ride.







100W G9 Halogen Lamp

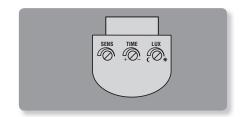
## MATERIALS/FINISH

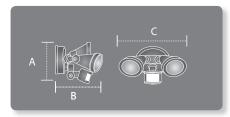
Housing Painted Cast Alloy. P.I.R Sensor Polycarbonate / ABS blend.

## **INSTALLATION/MOUNTING**

Mounting Wall or ceiling mount.

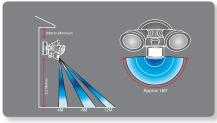
TECHNICAL	
Designed to comply with	AS/NZS 60598
Class rating	⊕ Class 1 electrical
IP	33
Voltage	230-240Vac~50Hz
Max. Wattage	2 x 100W
Body Colour	Black, White or Silver
Detection Angle	180°
Detection Range	12m
Time	10sec - 4min





DIMENSIONS				
А	В	С		
200	170	275		

A = HEIGHT, B = OVERALL DEPTH, C= WIDTH



NOTE: All specifications correct at time of printing.

Specifications are subject to change without notice.

SPECIFICATION GUIDE			
Product	Product Description	Lamp Wattage	
MPES69G9	*Twin "Black" G9 Sensor.	200W	
MPES69G9W	*Twin "White" G9 Sensor.	200W	
MPES69G9SI	*Twin "Silver" G9 Sensor.	200W	

\*100W G9 Halogen lamps are supplied.

