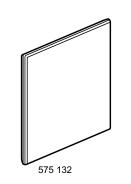
# L7 legrand<sup>®</sup>

87045 LIMOGES Cedex Telephone: 33 0 5 55 06 87 87 - Fax: 33 0 5 55 06 88 88

# Arteor™

# Graphite blanking cover plates

# Cat. No(s).: 575 132/142/362/412

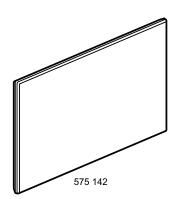


### 1. USE

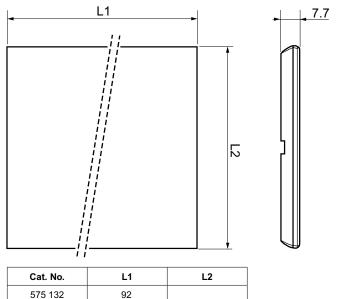
Blanking plates for covering mechanisms.

## 2. RANGE

Designation	Cat. No.	Fixing method	Weight (g)
Blanking cover plate British standard 1 gang	575 132	with clips	25
Blanking cover plate British standard 2 gang	575 142	with clips	41.2
Blanking cover plate US standard (4" x 4")	575 362	with clips	59.1
Blanking cover plate Italian / US standard (2" x 4")	575 412	with clips	43.2



## 3. OVERALL DIMENSIONS



out no.				
575 132	92	92		
575 142	157			
575 362	127	127		
575 412	127	92		

### 4. MOUNTING

The plates clip on in notches onto screw-type or claw-type mounting supports (notches are used for thickness compensation. E.g.: wall paper). Easy to remove with a screwdriver.

# 5. TECHNICAL CHARACTERISTICS

**5.1 Mechanical characteristics** Impact tests: IK 04

#### **5.2 Material characteristics** Front plate: polycarbonate

Under plate: polycarbonate 5.3 Climatic characteristics

Storage temperatures: - 10° C to + 70° C Operating temperatures: - 5° C to + 50° C

# Arteor™ Graphite blanking cover plates

#### 6. CLEANING

Surface cleaning with a cloth. Do not use: acetone, tar remover, trichloroethylene.

## 6.1 Resistance to cleaning agents

Hexane (EN 60669-1), methylated spirits, soapy water, glass cleaning substance.

#### 6.2 Resistance to hospital-type cleaning agents

Resistance to the following agents: Anios, Surfanios, Bactilysine, Hydrogen peroxyde (30%).

#### 7. SPECIAL USE

Arteor plates must not be painted.